




Accessories

Nursing care





Accessories

With love for detail

When it comes to care for the elderly, a good human interaction between nursing staff and residents is very important. wissner-bosserhoff understood that an open-minded and friendly personal interaction can be supported by helpful and innovative products. When less time is needed for necessary jobs and tasks, more time is left to care for residents. We have developed useful accessories for our products, which contribute to better quality and efficiency in the field of nursing care.

Contents

Lights 4 - 5

Bed exit system 6 - 7

Mobilization 8 - 11

Storage 12 - 13

Protection 14 - 17

Care 18 - 19

Design | Softcover



20 - 23

wissner-bosserhoff | Accessories

Lights

The undulating shape of the lampshade, with its partially translucent character, is prominent as a special design element of soluna lights. Equipped with a swivel arm, the light allows the light focus to be precisely positioned close to the object to be illuminated, regardless of whether the light is attached to the bed or the bedside cabinet. Either halogen or LED illuminants can be chosen as the light source. Advantage of LEDs: a long life, low energy consumption, no heat generated and absolutely safe operation.



50-0677
LED reading light lymera
(with and without power supply unit)
Transparent lampshade



50-0550Design reading light soluna
LED, without power supply unit



01-010812, 01-010813Switchable underbed light (Night light function)

Advantages of LED

- Long service life
- Low energy consumption
- No heat build-up
- Safe operation



Safety by day and night





wissner-bosserhoff, your reliable partner for the reduction of freedom-depriving measures (FDM): With SafeSense®, wissner-bosserhoff presents an intelligent assistance sensor system, which reliably helps reducing freedom-depriving measures day and night. It is equipped with an automatic night light, which is activated when the resident leaves the bed and is deactivated when the resident is back in bed again. SafeSense® is compatible with standard nurse call systems and can be retrofitted to wissner-bosserhoff nursing home beds manufactured in 2002 or later.





Automatic night light

- · Night light is automatically switched on when the resident leaves the bed
- · Night light is switched off again as soon as the resident is back in bed

Individual nurse call

- · Freely adjustable immediate call from 0 seconds to 30 minutes
- · Adaptation to the resident's mobility

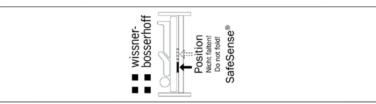
Integrated or available as retrofit kit*

- · Accessory option for current WIBO nursing home beds
- · Retrofit kit for electrical WIBO nursing home beds manufactured in 2002 or later
- · Available with cable or wireless

More safety less freedom-depriving measures (FDM)

SafeSense® bed exit system

SafeSense® Sensor mat 2.1





10-0812

Digital bed exit box 2 cable or wireless version Also available as a set: Sensor Mat 2.1 & Bed Exit Box 2 10-0871 Cable version 10-0872 Radio version

SafeSense® Connection kit



04-1508

02-000876

80 x 20 cm

SafeSense® sensor mat 2.1

Adapter cable with on/off switch and suitable plug for connection to the nurse call system (customer-specific) for the cable and wireless version



Adapter cable without on/off switch with suitable plug to connect to the nurse call system (customer-specific) for the cable and wireless version

SafeSense® Retaining plate



01-011193

Retaining plate for DU09 motor



01-011194

Retaining plate for Q7 motor

wissner-bosserhoff | Accessories wissner-bosserhoff | Accessories

Mobilizing

Independent mobilization reduces the risk of falling. We would all like to remain independently mobile for as long as possible. This is why it is so important to reserve and promote the individual mobility of care-dependent residents in line with the standard, developed by experts, known as "Preservation and Promotion of Mobility in the Field of Care". The benefits for resident range from social participation to health promotion.



10-0799

Set including box

Entry and exit aid

· Simple bed operation · No cable, no battery • An automatic night light · Easy installation, retrofitting

SafeLift Mobilisations-Assistent,

SafeLift bed operation



10-0811 SafeLift Controller



SafeLift Box

As a set: 10-0799 SafeLift set

SafeLift Retaining plate





01-011193 for DU09 motor

01-011194 for Q7 motor

Mehr erfahren:



The MobiStick 2 enables clever bed operation for residents. Its ergonomic shape makes it easy and intuitive to use anywhere. Residents can effectively support and move themselves.





Due to its ergonomic shape MobiStick 2 is easy and intuitive to use and universally applicable. The hand knob is rotatable and has a simple locking.



When not in use, it can simply be folded away and is therefore not in the way, but quickly ready for use when needed.







Learn more



wissner-bosserhoff | Accessories wissner-bosserhoff | Accessories

Mobilizing



10-0586Serving tray with bookholding rails



10-0715 Standing-up aid for 09 and 01 side guards, as well as for 3/4 side guards



10-0728Accessory adapter for standing-up aid (10-0715)



04-0674 / 10-0502 Lifting pole with oval trapeze handle and belt retractor



Quick and convenient access for personnel and residents





Accessory holder to attach to continuous (09) side guards 10-0790 (B) Handset holder, short SafeControl



10-0419 (A)
Adapter to attach to the divided (10)
side guards
10-0790 (B)
Handset holder, short
SafeControl

wissner-bosserhoff | Accessories wissner-bosserhoff | Accessories 11

Storage

An extensive range of accessories to supplement our products and to support everyday nursing care completes the overall portfolio.



10-0617 Integrated linen holder, compatible with all beds



Integrated linen holder, pulled out



10-0719 Linen holder



10-0563/10-0533/10-0521
Segufix holder for thigh rest
Segufix holder for the backrest
Segufix holder for the seat section



Protector to close the foot-end gap of 220 cm beds

10-0580 for extension via cable pull

10-0570 for patient surface pull-out screwed tight

 ${\bf 10\text{-}0628}$ for patient surface width of 100 cm and patient surface pull-out screwed tight



10-0595
Patient surface extension for beds with integrated extension, wooden decor



Bed extension for beds without integrated patient surface

extension 10-0497

Extension element to extend the lower leg rest by 20 cm

10-0573

Extension element to extend the calf rest by 20 cm with 100 cm wide patient surface

wissner-bosserhoff | Accessories wissner-bosserhoff | Accessories 2

Protection

Depending on how the bed is used, it is possible to prevent the resident from injuries and the bed from damage caused by the surroundings. Side guard cushioning compliments the bed and closes the gaps.





50-0155 Side section padding with push buttons for divided (10) side guards



50-0174 Side section padding for divided (10) side guards with safety strap, closed type



10-0597

Side guard extension for continuous (09) side guard

10-0605

Side guard extension for divided (10)side guards (no image)



50-0544

Evacuation sheet with belt and fixation straps



50-0207

Side guard net to close the gaps of divided (10)side guards



50-0338

Side section padding for continuous (09) two-part side guards for bed length of 200 cm 50-0339

Side section padding for continuous (09) two-part side guards for bed length of 220 cm (no image)

wissner-bosserhoff | Accessories 15 wissner-bosserhoff | Accessories

Protection



10-06823D wall stopper castor, reinforced type10-06833D wall stopper castor for design A

(no image)



10-0485
Reinforced wall stopper castors for divided (10) side guards as well as continuous 2-part and 3-part 09 side guards



10-0626Vertical wall stopper castors



Vertical wall stopper castors, extended type 10-0507 extended by 22 cm 19-0494 extended by 12 cm 19-0480 extended by 9 cm



Side-mounted wall spacer 10-0549 for movita/ movita casa 10-0578 for carisma



10-0530 Head-end wall spacer bracket carisma Distance to wall approx. 17.4 cm



10-0548 Head-end wall spacer bracket movita Distance to wall approx. 8 cm



10-0587 Head-end wall spacer bracket movita casa Distance to wall approx. 11.5 cm



Head-end wall spacer, telescopic, only for sentida 5-le and 6-le 10-0632 short, 1 x 20 mm 10-0622 medium, 4 x 20 mm 10-0612 long, 8 x 20 mm



Side-mounted wall spacer, telescopic, only for sentida 5-le and 6-le **10-0633** short, 1 x 20 mm **10-0623** medium, 4 x 20 mm **10-0613** long, 8 x 20 mm



Head-end wall spacer, telescopic, only for sentida 5 and 6 10-0801 short, 1 x 20 mm 10-0802 medium, 4 x 20 mm 10-0803 long, 8 x 20 mm



Side-mounted wall spacer, telescopic, only for sentida 5 and 6 10-0804 short, 1 x 20 mm 10-0805 medium, 4 x 20 mm 10-0806 long, 8 x 20 mm

Care

The accessories for the accessory holder provide useful support for patient and staff.

The holder can be attached to the left and right side of the bed.



50-0693Bent infusion stand with 4 hooks, height-adjustable



50-0003 Drip clasp to attach to the lifting pole



50-0694Straight infusion stand with 4 hooks and drip vessel **01-006094**



50-0108 Name tag holder



Accessories holder for divided (10) side guards, to attach to the side panel



50-0345Shortened urine bottle basket similar to picture)



50-0164Urine bag holder (depicted here with urine bag and accessories holder)



10-0511Bed transport trolley for assembled nursing home beds

wissner-bosserhoff | Accessories wissner-bosserhoff | Accessories 19



sentida 7-i | Design Df | Decor Cottage Pine + fabric cover imitation leather silver grey

Design | Softcover

With our new cover solution made of high-quality materials from renowned partners we offer an excellent surface material with outstanding properties.





Softcover | Synthetic leather



The special feel, special properties and expressive embossing give high-quality upholstery materials their individual character. In addition to unusual designs, surfaces are also distinguished by their ease of care. Imitation leather made of PVC plastic scores above all with durability and thus stands for genuine quality. Further information is available on request.



Silver gray (F6461730)



Pearl (F6461662)



Birch (F6461661)



Pebble (F6461653)




Cashmere (F6461737)



Smoke (F6461660)

Royal (F6461710)



Cherry (F6461665)



Corn (F6461706)



Lime (F6461657)

Properties of all materials shown here:

- · Resistant to moisture and dirt
- Breathable
- Water-repellent
- Blood and urine resistant
- Disinfectant resistant
- Extremely hard-wearing
- · Environmentally friendly and non-toxic
- Durable
- Flame retardant

 (in accordance with the

(in accordance with the ignitability criteria in accordance with DIN EN 1021 Part 1 + 2 and BS 5852 Crib 5*)

Softcover | Fabrics



These upholstery fabrics are unrivalled in their clean and neat appearance. The patented innovative system leaves bacteria, dirt and moisture no chance. Beautiful designs on first-class fabric qualities offer extensive combination possibilities between upholstery and decoration fabrics. Brand yarns made of Polyester FR or Trevira CS are used here. Further information is available on request.



Green, floral (Aurora 6520)



Blue, striped (Agon 5520)



Gray, striped (Agon 8520)



Gray, polka dot (Flint 8520)



Meadow (Mailo 6520)



Sea (Mailo 5520)



Sand (Mailo 1521)



Stone (Mailo 8520)



Rose (Mailo 4520)

50-0818

Softcover for the headboard Df for sentida healthcare beds **50-0819**

Softcover for the foot section Df for beds with standard extension ** $\mathbf{50\text{-}0820}$

Softcover for the foot section Df for beds with express extension**







Members of LINET Group

wissner-bosserhoff GmbH

Hauptstr. 4-6 | 58739 Wickede (Ruhr) | Germany

Phone: +49 2377 784-0 | Fax: -163 | info@wi-ho de | wi-ho com

