


Functional elegance in nursing care



Accessories

Nursing care





Accessories

With love for detail

When it comes to care for the elderly, a good human interaction between nursing staff and residents is very important. wissner-bosserhoff understood that an open-minded and friendly personal interaction can be supported by helpful and innovative products. When less time is needed for necessary jobs and tasks, more time is left to care for residents. We have developed useful accessories for our products, which contribute to better quality and efficiency in the field of nursing care.

Contents

Lights	4 - 5
Bed exit system	6 - 7
Mobilization	8 - 11
Storage	12-13
Protection	14 - 17
Care	18 - 19

Lights


The undulating shape of the lampshade, with its partially translucent character, is prominent as a special design element of soluna lights. Equipped with a swivel arm, the light allows the light focus to be precisely positioned close to the object to be illuminated, regardless of whether the light is attached to the bed or the bedside cabinet. Either halogen or LED illuminants can be chosen as the light source. Advantage of LEDs: a long life, low energy consumption, no heat generated and absolutely safe operation.



50-0789 Design reading light soluna HALOGEN, incl. 12 V transformer 50-0773 Design reading light soluna LED, incl. power supply unit 50-0550 Design reading light soluna LED, without power supply unit



50-0677 LED reading light lymera (with and without power supply unit) Transparent lampshade (Variant -0000) Brighter lampshade (Variant -0001)



01-010812, 01-010813 Switchable underbed light (Night light function)



Safety by day and night

SafeSense[®] – the intelligent bed exit sensor system



wissner-bosserhoff, your reliable partner for the reduction of freedom-depriving measures (FDM): With SafeSense®, wissner-bosserhoff presents an intelligent assistance sensor system, which reliably helps reducing freedom-depriving measures day and night. It is equipped with an automatic night light, which is activated when the resident leaves the bed and is deactivated when the resident is back in bed again. SafeSense® is compatible with standard nurse call systems and can be retrofitted to wissner-bosserhoff nursing home beds manufactured in 2002 or later.



Automatic night light

- Night light is automatically switched on when the resident leaves the bed
- Night light is switched off again as soon as the resident is back in bed

Integrated or available as retrofit kit*

· Accessory option for current WIBO nursing home beds

• Retrofit kit for electrical WIBO nursing home beds manufactured in 2002 or later · Available with cable or wireless

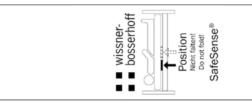
Individual alarm system

- · Freely adjustable immediate alarm from 0 seconds to 30 minutes
- · Adaptation to the resident's mobility

More safety less freedom-depriving measures (FDM)

SafeSense[®] bed exit system

SafeSense[®] Sensor mat 2.1



02-000876 SafeSense® sensor mat 2.1 80 x 20 cm

SafeSense[®] Connection kit





04-1508 Adapter cable with on/off switch and suitable plug for connection to the nurse call system (customer-specific) for the cable and wireless version

04-1608

Adapter cable without on/off switch with suitable plug to connect to the nurse call system (customer-specific)

SafeSense[®] Retaining plate



01-011193 Retaining plate for DUO9 motor



01-011194 Retaining plate for Q7 motor







Digital bed exit box 2

cable or wireless version

04-1851

Cable version 10-0872 Radio version

10-0871

Also available as a set: Sensor Mat 2.1 & Bed Exit Box 2

Ò

for the cable and wireless version

Mobilizing

Independent mobilization reduces the risk of falling. Our accessories help the resident to maintain their independence. We would all like to remain independently mobile for as long as possible. This is why it is so important to preserve and promote the individual mobility of care-dependent residents in line with the standard, developed by experts, known as "Preservation and Promotion of Mobility in the Field of Care". The benefits for resident range from social participation to health promotion.



10-0799 SafeLift Mobilisations-Assistent, Set including box

SafeLift bed operation





10-0811 SafeLift Controller 10-0808 SafeLift Box


SafeLift Retaining plate



01-011193 Retaining plate for DU09 motor



01-011194 Retaining plate for Q7 motor



SafeLift | Small handle with a difference



- Maintain & improve mobility
- Simple bed operation
- No cable, no battery
- An automatic night light
- Easy installation, retrofitting

Mobilizing



10-0586 Serving tray with bookholding rails



10-0715 Standing-up aid for 09 and 10 side guards, as well as for 3⁄4 side guards



10-0728 Accessory adapter for standing-up aid (10-0715)



04-0674 / 10-0502 Lifting pole with oval trapeze handle and belt retractor




Quick and convenient access for personnel and residents





10-0422 (A) Accessory holder to attach to continuous (09) side guards 10-0421 (B) Handset holder can be plugged into the side guards accessory holder (10-0422)



Adapter to attach to the divided (10) side guards and handset holder SD 10-0421 (B)

Handset holder can be plugged into the side guards accessory holder (10-0419)

Storage

An extensive range of accessories to supplement our products and to support everyday nursing care completes the overall portfolio. This makes nursing care considerably easier for the staff and valuable time is saved, which can then be used to increase the quality of care.



10-0617 Integrated linen holder, compatible with all beds



Integrated linen holder, pulled out



10-0719 Linen holder compatible with all bed types





Protector to close the foot-end gap of 220 cm beds 10-0580 for extension via cable pull 10-0570 for patient surface pull-out screwed tight 10-0628 for patient surface width of 100 cm and patient surface pull-out screwed tight



10-0563/10-0533/10-0521 Segufix holder for thigh rest Segufix holder for the backrest Segufix holder for the seat section





Patient surface extension for beds with integrated extension, wooden decor

Bed extension for beds with integrated patient surface extension 10-0497 Extension element to extend the lower leg rest by 20 cm 10-0573 Extension element to extend the calf rest by 20 cm with 100 cm wide patient surface

Protection

Depending on how the bed is used, it is possible to prevent the resident from injuries and the bed from damage caused by the surroundings. Side guard cushioning compliments the bed and closes the gaps.





50-0155 Side section padding with push buttons for divided (10) side guards



50-0174 Side section padding for divided (10) side guards with safety strap, closed type



10-0597 Side guard extension for continuous (09) side guard 10-0605 Side guard extension for ivided (10)side guards (no image)



50-0544 Evacuation sheet with belt and fixation straps



50-0207 Side guard net to close the gaps of divided (10)side guards



50-0338 Side section padding for continuous (09) two-part side guards for bed length of 200 cm 50-0339 Side section padding for continuous (09) two-part side guards for bed length of 220 cm (no image)

Protection



10-0682 3D wall stopper castor, reinforced type 10-0683 3D wall stopper castor for design A (no image)



10-0485 Reinforced wall stopper castors for divided (10) side guards as well as continuous 2-part and 3-part 09 side guards



10-0626 Vertical wall stopper castors



Head-end wall spacer, telescopic, only for sentida 5-le and 6-le 10-0632 short, 1 x 20 mm 10-0622 medium, 4 x 20 mm 10-0612 long, 8 x 20 mm



Side-mounted wall spacer, telescopic, only for sentida 5-le and 6-le **10-0633** short, 1 x 20 mm 10-0623 medium, 4 x 20 mm 10-0613 long, 8 x 20 mm



Vertical wall stopper castors, extended type 10-0507 extended by 22 cm 19-0494 extended by 12 cm 19-0480 extended by 9 cm



02-000617 Side panel buffer for divided (10) side guards

Side-mounted wall spacer 10-0549 for movita/movita casa 10-0578 for carisma



10-0530 Head-end wall spacer bracket carisma Distance to wall approx. 17.4 cm



10-0548 Head-end wall spacer bracket movita Distance to wall approx. 8 cm



10-0587 Head-end wall spacer bracket movita casa Distance to wall approx. 11.5 cm



Head-end wall spacer, telescopic, only for sentida 5 and 6 **10-0801** short, 1 x 20 mm 10-0802 medium, 4 x 20 mm 10-0803 long, 8 x 20 mm

Head-end wall spacer, only for sentida 5 and 6 (no image) 10-0707 short 10-0709 long



Side-mounted wall spacer, telescopic, only for sentida 5 and 6 10-0804 short, 1 x 20 mm 10-0805 medium, 4 x 20 mm 10-0806 long, 8 x 20 mm

Side-mounted wall spacer, only for sentida 5 and 6 (no image) 10-0708 short 10-0710 long

Care

The accessories for the accessory holder provide useful support for patient and staff. The holder can be attached to the left and right side of the bed.



50-0693 Bent infusion stand with 4 hooks, height-adjustable



50-0003 Drip clasp to attach to the lifting pole



50-0694 Straight infusion stand with 4 hooks and drip vessel 01-006094





Maxi Meie

50-0108 Name tag holder



10-0511 Bed transport trolley for assembled nursing home beds 10-0536 Bed transport trolley, type B, for unassembled care beds (no image)

50-0345 Shortened urine bottle basket similar to picture)

10-0534 Transport handle "Easy Move"





10-0424 Accessories holder for divided (10) side guards, to attach to the side panel



50-0164 Urine bag holder (depicted here with urine bag and accessories holder) 59-0031 Extended urine bag holder (no image)





Members of LINET Group

wissner-bosserhoff GmbH

Hauptstraße 4-6 | 58739 Wickede (Ruhr) | Germany Phone: +49 2377.784-0 | Fax: -163 | info@wi-bo.de | wi-bo.com



issner-bosserhoff | Art.-No. 97-0885 | Edition 05.2019, Rev. 3 | Slight deviations in colour are possible. Technic